This article was downloaded by: On: 24 January 2011 Access details: Access Details: Free Access Publisher Taylor & Francis Informa Ltd Registered in England and Wales Registered Number: 1072954 Registered office: Mortimer House, 37-41 Mortimer Street, London W1T 3JH, UK



Journal of Macromolecular Science, Part A

Publication details, including instructions for authors and subscription information: http://www.informaworld.com/smpp/title~content=t713597274

One-Step Synthesis of Multiphase Block Copolymers via Simultaneus Free Radical and Ring Opening Polymerization Using Poly(ethylene oxide) Possessing Azo Group

Temel ozturk^a; Ismail Cakmak^a ^a Department of Chemistry, Kafkas University, KARS, Turkey

To cite this Article ozturk, Temel and Cakmak, Ismail(2008) 'One-Step Synthesis of Multiphase Block Copolymers via Simultaneus Free Radical and Ring Opening Polymerization Using Poly(ethylene oxide) Possessing Azo Group', Journal of Macromolecular Science, Part A, 45: 7, 572 – 577

To link to this Article: DOI: 10.1080/10601320802100705 URL: http://dx.doi.org/10.1080/10601320802100705

PLEASE SCROLL DOWN FOR ARTICLE

Full terms and conditions of use: http://www.informaworld.com/terms-and-conditions-of-access.pdf

This article may be used for research, teaching and private study purposes. Any substantial or systematic reproduction, re-distribution, re-selling, loan or sub-licensing, systematic supply or distribution in any form to anyone is expressly forbidden.

The publisher does not give any warranty express or implied or make any representation that the contents will be complete or accurate or up to date. The accuracy of any instructions, formulae and drug doses should be independently verified with primary sources. The publisher shall not be liable for any loss, actions, claims, proceedings, demand or costs or damages whatsoever or howsoever caused arising directly or indirectly in connection with or arising out of the use of this material.

One-Step Synthesis of Multiphase Block Copolymers via Simultaneus Free Radical and Ring Opening Polymerization Using Poly(ethylene oxide) Possessing Azo Group

TEMEL OZTURK and ISMAIL CAKMAK

Department of Chemistry, Kafkas University, KARS, Turkey

Received September, 2007, Accepted November, 2007

Multiphase block copolymers having the structure of poly(ε -caprolacton-b-etyhlene glycol-b-styrene-b-ethylene glycol-b- ε -caprolacton) were synthesized from poly(ethylene oxide) possesing azo group in the main chain by the combination of free radical polymerization (FRP) of styrene (S) and ring opening polymerization (ROP) of ε -caprolacton (ε -CL) in one-step. The block copolymers were characterized ¹H-NMR and FT-IR spectroscopy and gel permeation chromatography (GPC). ¹H-NMR and FT-IR spectroscopy and GPC studies of the obtained polymers indicate that multiphase block copolymers easily formed as a result of combination FRP and ROP in one-step.

Keywords: multiphase block copolymers; ε -caprolacton; etyhlene glycol; styrene; ring opening polymerization; and one-step

1 Introduction

Block copolymers have been extensively studied and have industrial applications in many fields such as adhesives, surfactants and compatibilization agents in polymer blends. The different techniques of the synthesis of block copolymers are reviewed by several authors (1-6). In general, in the synthesis of block copolymers, combination of polymerization types such as anion to radical (7, 8), cation to radical (9) and anionic to cationic transformations (10) have been used. This route involves transformation reactions in which the mode of propogation of the first monomer is transformed into a different mode suited for the polymerization of the second monomer (11). In recent years, beside these various synthetic methods, one-step processes have been sucessfully used for the synthesis block copolymers. Mecerreyes et al. (12) proposed a new strategy for the one-step synthesis of block copolymers which involves the use of asymetric difunctional initiator that is capable of initiating the simultaneous polymerization of two monomers by different polymerization methods in such a way that this initiator remains attached to each type of growing chain. Aida and Takeuchi (13) studied the onepot synthesis of the poly(oxetane-b-\varepsilon-caprolacton) block copolymer via sequential cationic and anionic polymerizations of oxetane and ε -caprolacton(ε -CL) using triftalate complexes of sterically hindered titanium bisphenolates. Chang et al. (14) proposed a new strategy for the one-step synthesis of block copolymers by using a combination of reverse atom transfer radical polymerization (ATRP) and ring opening polymerization (ROP). Poly(styrene-b-ε-caprolacton)/silicate nanocomposites were prepared via one-pot, one step in situ living polymerization from a silicate-anchored bifunctional initiator (15). Poly(styrene-r-maleic anhydride)-b-poly(styrene) block copolymer was synthesized by the controlled radical polymerization of a 9:1 mixture of styrene and maleic anhydride at 120°C in the presence of 2,2,6,6-tetramethyl-piperidinyloxy (TEMPO) as the initiator (16). Synthetic parameters for the chemoenzymatic cascade synthesis of block copolymers combining enzymatic ROP and ATRP in one pot were investigated by Heise et al. (17). One-pot polymerization of hexylisocyanate with styrene (S) was investigated using different alkali metal counterions such as Li⁺, Na^+ , and K^+ with naphtalene in the presence of $NaBPh_4$ to give the rod-coil-rod triblock copolymer (18). Well-defined block copolymers were obtained from 4-hydroxy-butyl-2-bromoisobutyrate dual initiator, combining ATRP of t-butylmethacrylate and ROP of ε -CL in a one-step process (19). Amphilic poly(styrene-b-N-isopropylacrylamide) was prepared by a one-step interfacial-initiated microemulsion polymerization (20).

In this paper, we report the one-step synthesis of a multi block copolymers by using a dual initiator able to initiate polymerization of ε -CL and S.

Address correspondence to: Ismail Cakmak, Department of Chemistry, Kafkas University, KARS 36200, Turkey. Tel.: 90-474-2128755; Fax: 90-474-2122706; E-mail: ismailcakmak@gmail.com

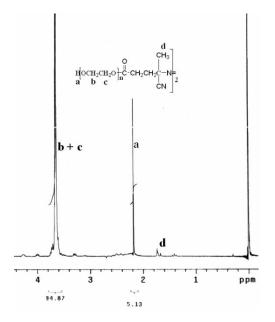


Fig. 1. ¹H-NMR spectrum of the PAE-3000.

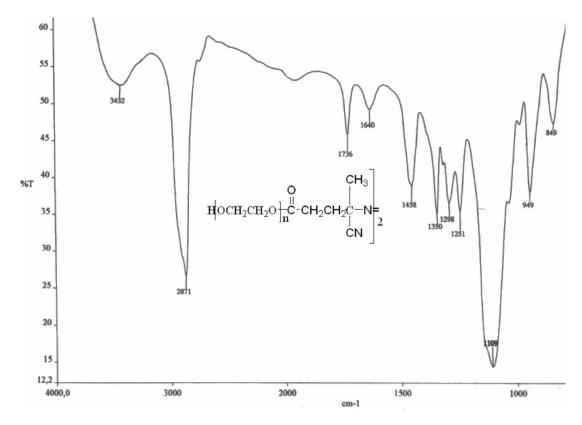
2 **Experimental**

2.1 Materials

Poly(ethylene glycol) with molecular weights of 3000 (PEG-3000), dibutyltin dilaurate (DBTDL) was used as supplied. Styrene (99% Aldrich) and ε -CL (98% Merck) were purified by conventional methods. All other reagents were purchased from Aldrich or Fluka and used without further purification. 4,4'-azobis(4-cyano pentanoyl chloride) (ACPC) was obtained by the reaction of 4,4'-azobis(4-cyano pentanoic acid) (ACPA) with PCl₅ and recrystallized from chloroform solution. Polyethylene glycol azoester (PAE-3000) was synthesized by the reaction of ACPC and PEG-3000 in the presence of triethylamine in benzene at room temperature as follows: Into a flask equipped with magnetic stirrer and addition funnel were placed 300 ml of benzene, 6.44 g (18.4 mmol) ACPC, 3.72 g (36.8 mmol) triethylamine and 110.4 g (36.8 mmol) PEG-3000. The mixture was kept overnight at ambient temperature. The evaporation of the solvent, flask content was precipitated into cold diethyl ether. The yield was found as 64.6 g. ¹H-NMR (Figure 1) δ (ppm) 3,6-37 (-OCH₂), 2,2 (-CH₃), 1,7 (-OH). IR (Figure 2) (Cm⁻¹) 3432 (-OH), 2871(-CH₂), 1736 (-C=O). GPC (M_n: 4480 g/ mol).

2.2 One-step Polymerization

The general procedure for one-step polymerization of S and ε -CL is as follows: to a Sclenck tube equipped with magnetic stirring bar, initiator (PAE-3000), solvent (DMF), degassed monomers (S and ε -CL), DBTDL were added. The tube was degassed by flushing pure argon and placed in a thermostated silicon-oil bath at given temperature. Block



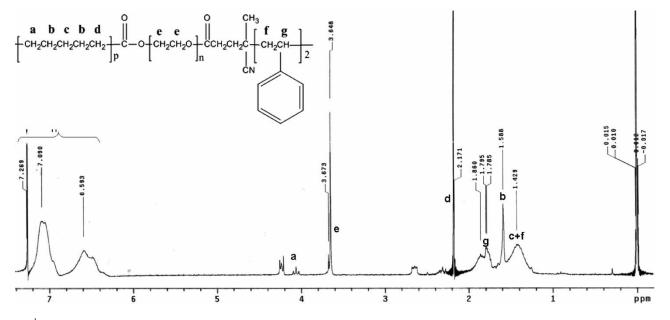
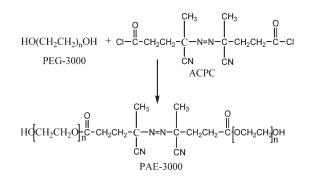


Fig. 3. ¹H-NMR spectrum of poly(ε -caprolacton-b-etyhlene glycol-b-styrene-b-ethylene glycol-b- ε -caprolacton) multiphase block copolymer (Code: PA-6 in Table 1).

copolymers formed were precipitated in ten-fold excess methanol.

2.3 Characterization

The number average molecular weight (M_n) and polydispersities (M_w/M_n) of obtained polymers were measured by gel permeation chromatography(GPC). GPC was performed with a Waters 2414 refractive index dedector and Waters model 1515 isocratic pump at a flow rate of 1 ml/min trough a combination of Waters HR3, HR4E and HR4 styragel columns. Poly(styerene) (PS) (Shodex SM-105) standards were used to calibrate the columns. The analysis was undertaken at 40°C with HPLC grade THF as an eluent. Waters Breeze software was used for data analysis. The ¹H-NMR spectra of the products were obtained from CDCl₃ solution on a Bruker NMR Spectrometry (Figures 1 and 3). IR spectra were recorded with polymer films cast from benzene solution with a Perkin-Elmer 1600 spectrometer.



Sch. 1. Synthesis of poly(ethlene glycol) azoester(PAE-3000).

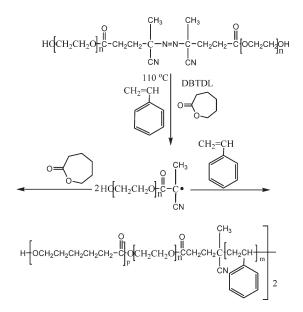
3 Results and Discussion

3.1 Synthesis of PAE-3000

The PAE-3000 macroinitiator was prepared according to the reaction sequence shown in Scheme 1, and was characterized by spectral (Figures 1 and 2) and GPC measurent.

3.2 One-step Multi-block Copolymerizations

Dual functional macroinitiator possessing two hydroxyl functions and azo group in the main chain initiates the ROP



Sch. 2. Synthesis of PCL-b-PEG-b-PS-PEG-PCL multiblock copolymers.

Code	PAE-3000 (g)	ε -CL (g)	S (g)	Yield of polymer (g)	M _{n,GPC}	$\overline{\mathrm{M}}_w/\overline{\mathrm{M}}_n$
TA-1	0.1003	1.0141	0.5074	0.1790	75003	1.48
TA-3	0.1000	1.0163	1.5206	0.5390	89576	1.49
TA-4	0.1010	1.0018	2.0216	0.9176	116535	1.42
TA-5	0.1000	1.0032	2.5095	0.8835	120767	1.38
TA-6	0.1002	1.0521	3.0110	0.7160	107289	1.47

Table 1. The effect of the the amount of S on one-step block copolymerization of S and ε -CL

Polymerization time = 65 min, DBTDL = 1.0×10^{-6} mol, temperature: 110° C.

of ε -CL and FRP of S simultaneously. A monomer mixture of S and ε -CL that is initiated by the dual initiator in the presence of DBTDL as the ring opening catalyst gives the multiphase poly(ε -caprolacton-b-ethylene glycol-b-styreneb-ethylene glycol-*\varepsilon*-caprolacton) block copolymer. Taking into account that PAE-3000 with two functional groups and termination of S, block copolymers should have the structure poly(ɛ-caprolacton-b-ethylene glycol-b-styrene-bethylene glycol-*\varepsilon*-caprolacton). The synthetic approach for the preparation of block copolymers is depicted in Scheme 2. Tables 1-3 give the results for several polymerizations using PAE-3000 as macroinitiator. The effect of the the amount of S on one-step block copolymerization is gathered in Table 1. The increasing amount of S caused an expected increase in the yield and molecular weights of the block copolymers. At higher amounts of S, a deviation from normal behavior was observed, which may be attributed to the increase in viscosity of the medium. The increased amount of macroinitiator (PAE-3000) in the reaction mixture leads

to the formation of higher number of active centers. For this reason, more growing macro radicals are formed in the system, but they have shorter PS segments, which is confirmed by a decrease in molecular weights and an increase in polydispersities (1.48–2.29) of the multiphase block copolymers (Table 2). The increasing amount of ε -CL also caused an expected increase in the molecular weights of the multiphase block copolymers. At higher amounts of ε -CL, a deviation from normal behavior was observed, which may be attributed to increase in viscosity of the medium (Table 3).

3.3 Characterization of Block Copolymers

A series of multiphase block copolymers with poly(ε -caprolacton) (PCL), PEG and PS blocks various molecular weights were synthesized by the combination of FRP and ROP in one-step in the presence of PAE-3000 (M_n:4800 g/mol)with DBTDL as a catalyst. Multiphase block copolymers were characterized ¹H-NMR, FT-IR and

Yield of Code PAE-3000 (g) ϵ -CL (g) S (g) polymer (g) $\overline{\mathrm{M}_{\mathrm{n,GPC}}}\left(\mathrm{g/mol}\right)$ $\overline{\mathrm{M}}_w/\overline{\mathrm{M}}_n$ TB-1 1.0008 1.0099 100898 1.48 0.0505 0.3270 **TB-2** 1.0176 80909 0.1001 1.0137 0.3588 1.64 TB-3 0.1503 1.0034 1.0007 0.3891 77738 1.65 TB-4 1.0149 0.4094 1.68 0.2016 1.0020 64618 TB-5 0.2509 1.0029 1.0107 0.4596 55577 2.08 TB-6 0.3010 1.0394 1.0099 0.3908 45638 2.29

Table 2. The effect of the the amount of PAE-3000 one-step block copolymerization of S and ϵ -CL

Time = 65 min, DBTDL = 1.0×10^{-6} mol, temperature: 110° C.

Table 3. The effect of the the amount of ε -CL one-step block copolymerization of S and ε -CL

Code	PAE-3000 (g)	ϵ -CL (g)	S (g)	Yield of polymer (g)	$\overline{M_{n,GPC}} \; (g/mol)$	$\overline{\mathrm{M}}_{\scriptscriptstyle W}/\overline{\mathrm{M}}_{\scriptscriptstyle R}$
TC-1	0.1004	0.5155	1.0006	0.3334	70000	1.67
TC-3	0.1004	1.5245	1.0088	0.3980	72987	1.62
TC-5	0.1000	2.5307	1.0136	0.3453	87154	1.50
TC-6	0.1001	3.0094	1.0112	0.3475	68632	1.56

Time = 65 min, DBTDL = 1.0×10^{-6} mol, temperature: 110° C.

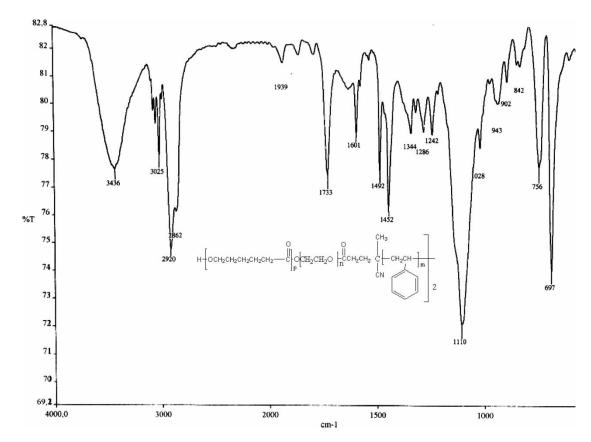


Fig. 4. FT-IR spectrum of poly(ε -caprolacton-b-etyhlene glycol-b-styrene-b-ethylene glycol-b- ε -caprolacton) multiphase block copolymer (Code: PA-6 in Table 1).

GPC measurements. Figure 3 shows the ¹H-NMR spectrum of PCL-b-PEG-b-PS-PEG-PCL multiphase block copolymer. The sharp doublet peak at 3.65 ppm can be attributed to the methylene protons of the PEG unit, the other four signals at 4.20, 2.17, 1.58 and 1.42 ppm can be assigned to the methylene protons of the PCL blocks as marked in Figure 3. The ¹H-NMR spectrum of PCL-b-PEG-b-PS-PEG-PCL multiphase block copolymer in Figure 3 shows also charecteristic signals at 7.27, 7.09 and 6.59 ppm aromatic protons of PS

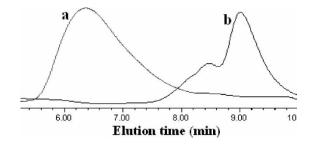


Fig. 5. GPC curves of (a) poly(ε -caprolacton-b-etyhlene glycol-b-styrene-b-ethylene glycol-b- ε -caprolacton) block copolymer (code PA-6 in Table 1), $M_n = 107289$ g/mol and (b) PAE-3000, $M_n = 4480$ g/mol.

chain. The FT-IR spectrum of the PCL-b-PEG-b-PS-PEG-PCL multiphase block copolymer is shown in Figure 4. Each spectrum has the characteristic -OH group, aromatic - C-H, aliphatic -C-H, aromatic overtone, -C=0, phenyl -C-H and -C-O (ether linkage) bands at 3496, 3025, 2920, 1939, 1733, 1600 and 1110 cm⁻¹, respectively. Block copolymer formation was also evidenced by gel permeation chromatography as exemplified in Figure 5. These chromatograms indicate an increase in the molecular weight as a result of block copolymerization.

4 Conclusions

In conclusion, A PAE-3000 macroazoinitiator can be used by the combination of FRP of S and ROP ε -CL in onestep to obtain PCL-b-PEG-b-PS-PEG-PCL multiphase block copolymers. The proposed procedures for the preparation of multiphase block copolymers by one-step polymerization are simple and efficient. Depending on the choice of monomer, a macroinitiator tailor-made block copolymer can be obtained, e.g. hard-soft, amphilic, etc. The block length can be adjusted by varying the monomer and initiator concentrations.

5 References

- 1. Hazer, B. In *Handbook of Polymer Science and Technology*; Cheremisnoff, N.P. (ed.); Dekker: New York, 1989, Vol. 1, p. 133.
- 2. Abadie, M. and Ourahmonue, D. (1987) Br. Polym. J., 14, 247–290.
- 3. Nuyken, O. and Weidner, R. (1988) Adv. Polym. Sci., 73/74, 145–199.
- 4. Jerome, R., Tayt, T. and Quhadi, T. (1984) Prog. Polym. Sci., 10, 87–170.
- 5. Cakmak, I. (1995) Macromol. Rep., A32, 197-206.
- 6. Cakmak, I. (1995) Macromol. Rep., A32, 1113-1122.
- 7. Vinchon, Y., Reeb, R. and Riess, G. (1976) *Eur. Polym. J.*, **12**, 317–312.
- Hazer, B., Cakmak, I., Kucukyavuz, S. and Nugay, T. (1992) Eur. Polym. J., 28, 1295–1297.
- Haese, F.D., Goethals, E.J., Tezuka, Y. and Imai, K. (1986) Makromol. Chem. Rapid. Commun., 15, 293–297.
- Burgess, F.J., Cunliffe, A.V., MacCallum, J.R. and Richards, D.H. (1977) *Polymer*, 18, 726–732.

- Yagci, Y. and Mishra, M.K. In: *Macromolecular Design: Concept* and Practice; Mishra, M.K. (ed.), Polymer Frontiers Int.; Hopewell Jct: NY, 1994, p. 391.
- Mecerreyes, D., Moineau, G., Dubois, P., Jerome, R., Hedrick, J.L., Hawker, C.J., Malstrom, E.E. and Trolsas, M. (1998) *Angew. Chem. Int. Ed.*, 37, 1724–1776.
- 13. Takeuchi, D. and Aida, T. (2000) Macromolecules, 33, 4607-4609.
- 14. Huang, C.F., Kuo, S.W., Lee, H.F. and Chang, F.C. (2005) *Polymer*, **46**, 1561–1565.
- 15. Di, J. and Sogah, D.Y. (2006) Macromolecules, 39, 5052-5057.
- Benoit, D., Hawker, C.J., Huang, E.E., Lin, Z. and Russel, T.P. (2000) *Macromolecules*, 33, 1505–1507.
- Geus, M.D., Schormans, L., Palmans, A.R.A., Koning, C.E. and Hise, A. (2006) J. Polym. Sci. Part A: Polym. Chem., 44, 4290–4297.
- Ahn, J.H. and Lee, J.S. (2003) Macromol. Rapid. Commun., 24, 571–575.
- Eddine, M.N., Delatie, C., Hurtrez, G. and Dumas, P. (2005) *Eur. Polym. J.*, **41**, 313–318.
- Zheng, C., He, W.D., Liu, W.J., Li, J. and Li, J.F. (2006) Macromol. Rapid. Commun., 27, 1229–1232.